

# DINGO<sup>®</sup> COMPACT UTILITY LOADERS



## **DINGO<sup>®</sup> SELECTION GUIDE**

		MO	

the second se	
(martin	e-I
0	Dir
	Dir

	Electric	Gas	Diesel	Ride-On	Radial Li
e-Dingo®	Х			Х	Х
Dingo 323		Х		Х	Х
Dingo 320D			X	Х	х

#### TRACKED MODELS

wailable in both wio	e and narrow track	Gas	Diesel	Ride-On	Radial Lift	Vertical Lift
	Dingo TX 427	Х	Sale 1	*	Х	12.113
I(10)	Dingo TX 525		Х	*	X	1. 15 4 2
	Dingo TX 1000		Х	x	1.44	X

## SAVE LABOR, DO MORE AND FINISH FASTER.

Think of all the tasks you do every day. Now imagine how much faster you could do them with a Toro® Dingo<sup>®</sup>. The versatile Dingo is an efficient alternative to hand labor, skid-steer loaders and compact track loaders — especially in tight spots other equipment can't reach. And the light footprint is gentle on turf. It's a simple way to boost productivity and expand your business — and now our full lineup offers more choices than ever. Whether you need wheels or tracks, gas or diesel, or radial lift or vertical lift capabilities, there's a Dingo that's right for you.



#### HANDLE VIRTUALLY ANY TASK The Dingo works with a wide range

The Dingo works with a wide range of available attachments. You can do anything from augering, earth moving, tilling and trenching to leveling, lifting, hauling and demolishing with one machine. Plus, with our full lineup, you can

choose from gasoline or diesel models with tracks or wheels to fit the jobs you need to do.



## **INDOOR SMART, OUTDOOR TOUGH.**

With low noise and zero exhaust emissions, the electric e-Dingo can go where the Toro® Dingo<sup>®</sup> has never gone before. From demolition to haul-away, it can tackle your toughest tasks. It can also run most Dingo attachments to maximize your versatility.





## e-DINGO FEATURES



THE POWER YOU NEED

Lift heavy loads with a rated

operating capacity of 515 lbs.

(233.6 kg). ECO Mode, Auto

Idle and Inch Mode features

also extend runtime and

maneuverability

RUNS DINGO ATTACHMENTS Expand your versatility with 6.49 gpm hydraulic power pumps that can run most Dingo attachments, including augers up to 12" (30.5 cm).









RELIABLE PERFORMANCE Lithium-ion batteries are designed to last the life of the traction unit, and the 4-Paw® independent 4-wheel drive system solid performance with low delivers maximum traction.



LOW MAINTENANCE Fully hydraulic design with no chains to maintain. Rugged components offer maintenance throughout the machine's life.



## THE COMPACT UTILITY LOADER, **REDEFINED.**

The Toro<sup>®</sup> Dingo<sup>®</sup> TX 1000 is a giant step forward in performance and versatility. This lightweight, maneuverable machine packs unmatched strength and reach in a compact package for the ultimate working advantage. The 1,000-plus pounds rated operating capacity makes the TX 1000 a powerful, compact alternative to larger skid-steer loaders and other machines.





## **TX 1000 CONTROLS**

The patented control system is exclusive to the Toro TX 1000 and provides intuitive operation that's effortless for the operator, all day long.

- 1 Curl, dump or float the bucket while raising or lowering the loader arms with one hand using the joystick.
- **2** Grab the traction drive joystick for effortless, single-hand control.
- **3** Activate the auxiliary circuit control lever to power the attachments instantly.

Maximum ground speed up to 4.7 mph

## **TX 1000** FEATURES



UNMATCHED STRENGTH Vertical lift loader arms allow the TX 1000 to lift and transport heavy loads with a rated operating capacity of 1,000-plus pounds.

## MAXIMUM HEIGHT **AND REACH** The 81" (206 cm) hinge pin

height allows attachments to easily clear the side of 30-yard dumpsters or one-ton trucks.



Dingo TX 1000 Wide Track





**HIGH DRIVE TRACK SYSTEM** Ideal for the demands of any jobsite to outperform on any surface, even sand or loose gravel.



**COMPACT FOOTPRINT** The narrow model is just 33.7" (86 cm) wide and fits through standard 36" gates. At just 41" (104 cm) wide, the wide-track model is also easy to maneuver.

## DINGO<sup>®</sup> TX 427 & TX 525 TRACKED MODELS

DINGO TXS25

MORE WORK IN LESS TIME

## **RUGGED AND** DEPENDABLE.

The original tracked compact utility loaders, Toro<sup>®</sup> Dingo<sup>®</sup> TX 427 and 525 models deliver durability and reliability pros and do-Ityourselfers trust, combined with powerful performance and incredible versatility. For operators who are frequently switching tasks or moving things out of the way, these walk-behind models provide greater productivity due to the ability to walk up to the machine and go. In addition, with walk-behind Dingos, operators don't feel the bumps when going over rough terrain.



**EXCLUSIVE TX CONTROLS** Three simple controls let operators get to work fast:

- 1 Curl, dump or float the bucket while raising or lowering the loader arms with one hand using the joystick.
- **2** Grab the one-handed traction drive from any angle for effortless control.
- 3 Activate the auxiliary circuit control lever to power the attachments instantly.

## TX 427 & TX 525 FEATURES





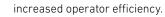
LOW-IMPACT FOOTPRINT Long-lasting, aramid reinforced tracks disperse weight evenly for a light footprint on turf, while delivering better traction in sandy or wet ground conditions.

**EASY-TO-USE PLATFORM** HYDRAULICS Quickly and easily bolted on to Dingo TX 427 and 525 models, The 4-pump hydraulic system this ride-on platform helps directs power right where you minimize operator fatigue when need it. Operate the loader, the job requires a lot of hauling bucket, traction and auxiliary or covers substantial distances. drives at the same time for The platform can be flipped up and out of the way anytime.



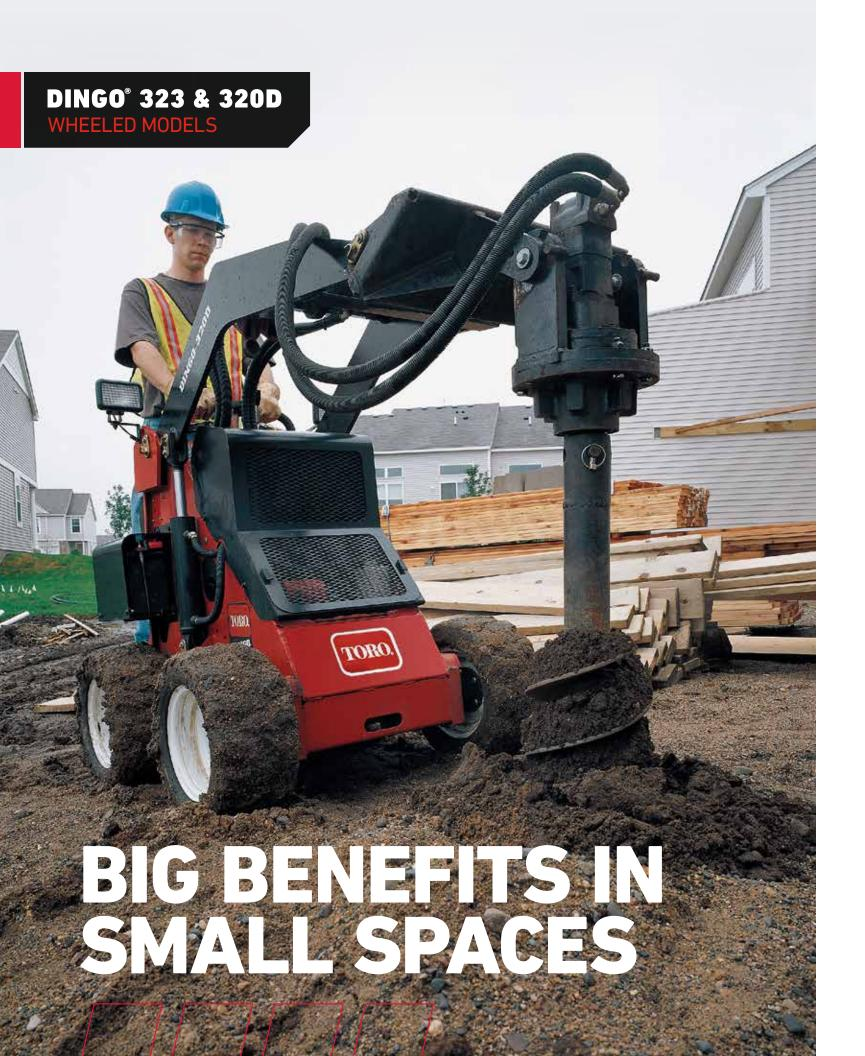
Narrow Track

HIGH-PERFORMANCE






**DIESEL AND GAS ENGINES** Choose a gas model for easy maintenance and cold-weather starting. Or choose diesel for better performance in high altitudes and warmer climates, along with more horsepower for attachments.



## **GO WHERE YOU NEED TO WORK.**

Access confined spaces you never thought possible with a wheeled Toro® Dingo® compact utility loader. These models offer zero-turn capability, along with a shorter length that's easy to load on a trailer. You also get reliable hydraulic power to use a wide range of attachments. If you do a lot of tasks in tight spaces or on hard surfaces, these are the models for you.



#### **DINGO CONTROLS** Responsive controls make the wheeled Dingo highly maneuverable:

- 1 Curl or dump the attachment while raising or lowering the loader arms.
- 2 Raise and lower loader arms.
- 3 Traction drive control.
- 4 Activate the auxiliary circuit control lever to power the attachments instantly.



## 323 & 320D FEATURES



HIGHLY MANEUVERABLE Short wheelbase design offers excellent maneuverability. Get into tight spaces where only hand labor could go before.



TWO TRANSPORT SPEEDS Low speed sends more hydraulic The integrated ride-on operator power to the attachment and high speed sends more power to the wheels. The low speed option also helps new operators shorten their learning curve.





**IMPROVED VISIBILITY** platform allows improved visibility of the working area and attachments.



#### **4-PAW® INDEPENDENT** FOUR-WHEEL DRIVE

Four independent wheel motors deliver hydraulic flow and pressure to all four wheels for improved traction and mobility. Fewer moving parts also mean less maintenance.





# GET THE JOB DONE

SUPERIOR DESIGN FOR LONG-LASTING, DEPENDABLE PERFORMANCE AND THE PERFECT FIT.

Genuine Toro Dingo attachments are your best assurance for attaining a long life and peak performance from your CUL. Designed specifically for the Dingo, the attachments are easy to operate and deliver clear sight lines.

11/11

#### TORO QUICK ATTACH SYSTEM CHANGE ATTACHMENTS IN SECONDS





Mount to the attachment plate on the unit.

Twist the pins to locked position.

For powered attachment, connect hydraulic lines to dripless flush-face quick couplers on loader arms. (*Not pictured*).

## **TRENCHING, PLOWING & BORING**



#### BORE DRIVE HEAD AND **ROD AND REAMER KIT** (sold separately) Easily bore under driveways and sidewalks to simplify irrigation and cable installations. Working depth: 19". Bits and reamers up to 3.5" in diameter available.



#### VIBRATORY PLOW

Reduce time spent on irrigation or cable installations. The vibratory plow optimizes pipe-pulling performance while minimizing turf damage. Extremely tight turning radius allows for tight maneuvering in confined spaces. turf, minimizing damage. Auger diameter: 14" A chuted blade for wires is also available.



#### **HIGH-SPEED TRENCHER**

Ideal for fast, efficient trenching in most soil conditions. 24", 36" and 48"\* booms available. Torque: 442 ft-lbs at 3,000 psi. \*Longer, optional spoils auger recommended for 4' boom.



**TRENCH FILLER** 

Two sets of opposing augers direct spoils into

the hole. Standard float mechanism allows for

up to 5" of ground following floatation. Skids

evenly disperse weight and slide easily over

**HIGH-TORQUE TRENCHER HEAD** Guarantees performance in difficult soil conditions. 24", 36" and 48"\* booms available. Torque: 675 ft-lbs at 3,000 psi. \*Optional spoils auger recommended for 4' boom.

#### TRENCHING. PLOWING & BORING SPECIFICATIONS

Model #	Attachment Description	Dimensions (W* x L x H)	Weight (lbs)
22420	Bore Drive Head Attachment (Bore diameter 1.25"-3.5")	24" x 22" x 25"	120
22421	Rod and Reamer (Bore diameter 1.25"-4.5")	-	58
22472	Trench Filler	48" x 31" x 22"	410
22473	High-Torque Trencher Head	35" x 65" x 24"	390
22474	High-Speed Trencher Head	35" x 65" x 24"	390
22911	Vibratory Plow	29" x 35" x 24"	400

\*Working Width

## **AUGERS & TREE CARE**



#### **STUMP GRINDER**

With it's rugged design and incredible hydraulic power, the Toro stump grinder makes powder of the toughest stumps. Grinds down as far as 16.5" below grade. Grinds up to 36" above grade. 17" wheel diameter.Teeth count: 12 carbide tipped Wheel speed: 2,000 rpm



Auger bits from 6" to 30". Bit speed: 54 rpm @ 11 gpm

**TREE FORK** 

gentle handling.

Opening at tip: 25"



**GRAPPLE RAKE** Grab, drag, lift and place brush and debris easily with up to 3,000\* lbs (1,361 kg) of clamping force at the tine tips.



## \*Dependent upon Dingo model used.

#### AUGERS & TREE CARE SPECIFICATIONS

Model #	Attachment Description
22429	Stump Grinder (w/chip guard)
22438	Tree Fork (max load 220 lbs)
22341	Adjustable Fork
22521	Grapple Rake
22805	High-Torque Auger Power Head
22806	Universal Swivel Auger Power Head

#### AUGER BITS & EXTENSIONS

Model #	Attachment Description
22814	18" Auger Bit
22815	24" Auger Bit
22816	30" Auger Bit
22818	12" Auger Bit Extension
22819	24" Auger Bit Extension

HIGH-TORQUE AUGER POWER HEAD Designed specifically to power up to 30" diameter augers in the toughest soil conditions.

Bit length: 42"; 12" and 24" extensions available Torque: 1,514 ft-lbs @ 3,000 psi @ 11 gpm

UNIVERSAL SWIVEL AUGER **POWER HEAD** Ensures "plumb" holes on uneven terrain up to

18". Perfect for installing fences. Bit speed: 80 rpm @ 11 gpm Bit length: 42"; 12" and 24" extensions available Torque: 1,060 ft-lbs @ 3,000 psi

Hydraulic fork arm opens to handle small trees and shrubs. Angle design allows for ADJUSTABLE FORKS

Easily adjust forks to desired width. Carry fence posts, rocks, pallets, plants, fertilizer, irrigation supplies and more. Forks constructed of highstrength steel. Lift capacity up to 600\* lbs.; Maximum lift height: 61".

\*Dependent upon Dingo model used.

Dimensions (W x L x H)	Weight (lbs)
44" x 20" x 31"	265
24.5" x 45" x 12.5"	169
31" x 45" x 27"	162
35.5" x 18" x 30"	265
24" x 16" x 23"	182
24" x 17" x 23"	196

Model #	Attachment Description
22820	6" Full Flight Auger Bit
22821	9" Full Flight Auger Bit
22822	12" Full Flight Auger Bit
22823	15" Full Flight Auger Bit

## **EARTHMOVING & DIGGING**



#### LEVELER

Grade, finish, and spread topsoil and other landscape materials. Backfill trenches. Carry job site materials such as plants, fertilizer, irrigation supplies and more.



**POWER BOX RAKE** 

Perfect tool for seed or sod bed preparation. Carbide-teeth rotary drum pulverizes rough soil, cuts high spots and fills low spots in one pass. Manually adjustable yoke allows 20° offset. Overall width: 67"; Working width: 48"

#### BUCKET SPECIFICATIONS



#### SOIL CULTIVATOR

Bury stones, soil clods, debris and grass. Prepares seed bed in one pass, tilling soil up to 5.5" deep. Adjustable grading bar and comb teeth leave perfect germination environment. Working width: 36"



BUCKETS Perfect for light-duty grading, leveling and material handling. Buckets vary in capacity from 4.3 cu. ft. to 9 cu. ft. for lighter materials.



Hardened steel tines for any soil condition, including clay or hardpan. Till more than 6" deep and 40" wide on one pass. Reversible tine direction frees jams quickly. Tine speed: 175 rpm @ 8.5 gpm



Versatile — dig foundations, plant trees, trench and much more. Folds to 34.5" wide for access to tight spaces and ease of transport. 180° bucket and swing arm rotation, 82" digging depth and standard 13" bucket. Stabilizer spread: 78"

Model #	Attachment Description	Dimensions (W x L x H)	Weight (lbs)	Capacity (cu. ft.)
22409	4 cu.ft. Standard Bucket	42.25" x 27.75" x 17.5"	115	4
22410	Loose Materials Bucket	48" x 26" x 18"	175	6.4
22520	Narrow Bucket	34.5" x 26.7" x 25.1"	153	3.5
22340	TX 1000 Standard Bucket	41" x 23" x 15"	172	4.3
22342	TX 1000 High Volume Bucket	53.25" x 29" x 17"	253	9.0
22478	4-in-1 Bucket	49" x 27" x 22"	292	3.3

#### **EARTHMOVING & DIGGING SPECIFICATIONS**

Model #	Attachment Description	Dimensions (W x L x H)	Weight (lbs)
22426	Direct Drive Power Box Rake	48" x - x 20.9"	365
22445	40" Tiller	44/40" Tilling Width x 20" x 26"	363
23102	Soil Cultivator	51" x 51" x 21"	363
23163	Backhoe	34.5" x 41" x 71"	762
23161	Wheeled Backhoe Fit-up Kit*	-	21
23162	TX Backhoe Fit-up Kit**	-	81
23165	Leveler	31.3" x 41.2" x 27"	162

**MATERIAL HANDLING** 



**CEMENT BOWL** Flighting mixes and holds cement in bowl. Mix, haul and pour up to 200 lbs. Auger power head required (sold separately).







**MULTI-PURPOSE TOOL** Plant and haul trees or dig and break up soil with the 3-in-1: ripper, towbar and boom.

MATERIAL	HANDLING	SPECIFICATIONS

Model #	Attachment Description	
22423	Multi-Purpose Tool	
-	Boom Jib	
-	Scarifier Teeth	
22442	Cement Bowl	
23135	Concrete Breaker	
22414	Utility Blade	
22590	Grapple Bucket	

#### MISCELLANEOUS SPECIFICATIONS

Model #	Attachment Description
22475	TX Platform (Gas)
22476	TX Platform (Diesel)
22464	Trencher Crumber Kit

\*Backhoe fit-up kit for model 22318

\*\*Backhoe fit-up kit for models 22321, 22322, 22323 & 22324

where you want them with exceptional

The hydraulic breaker is the perfect tool for precision demolition. Combined with the compact size and ease of use of the Dingo, the breaker simplifies the difficult job of breaking concrete, asphalt, rock or brick during renovation jobs. Powerful: delivers 180 ft-lbs of force and up to 1,200 blows per min.





UTILITY BLADE Backfill trenches, move or smooth dirt or even use to clear snow.

Dimensions (W x L x H)	Weight (lbs)	
24" x 4" x10"	40	
0.63" x 32.4 x 9.4"	23.2	
2" x 13" x 11.7"	9	
25" diameter 18" length	75	
25" x 50" x 13" 17" length x 2" diameter	262	
48" x 25" x 21"	212	
33.7" x 22" x 30.8"	182	

Weight (lbs)
95
95
52



e-DINGO

**DINGO TX 1000** 

**Reservoir Capacity** 

Track Length x Width

Ground Pressure

Tracks

Traction









10 gallons (57.5 liters)

Sprocket-drive, 6 road wheels per side

Dual hydrostatic pump

127.6" x 9.5" (324 cm x 24 cm)

3.6 PSI

127.6" x 5.9" (324 cm x 15 cm)

5.6 PSI

**Reservoir Capacity** 

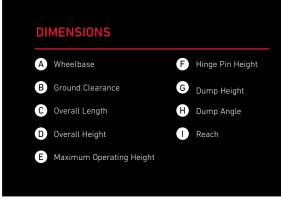
Tracks

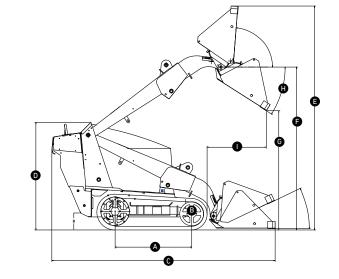
Traction

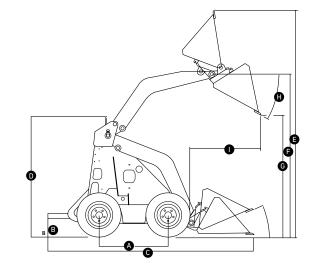
Track Length

Ground Pressure

5.0 PSI







10.5 gallons (40 liters) Sprocket-drive, 10 road wheels per side

Dual hydrostatic pump

5.0 PSI

3.5 PSI



#### DINGO 323 & 320-D



<b>TX 427 WIDE</b> 22322		DINGO 323 22318	DINGO 320-D 22337CP
	A Wheelbase	28" (71 cm)	
	B Ground Clearance	5.8" (15 cm) front & rear	
41" (104 cm)	Overall Width	40.5" (103 cm) standard tires	; 35" (90 cm) narrow tires
	C Overall Length	82.2" (208.8 cm) w/bucket; 62" (157.5 cm) w/o bucket	
	D Overall Height	48.7" (123.7 cm)	
	E Max Operating Height	91.2" (231.6 cm)	
	F Hinge Pin Height	66" (167.6 cm)	
	G Dump Height	47" (119 cm)	
	H Dump Angle	34 degrees	
	I Reach – Fully Raised	28" (71.1 cm)	
	Ground Speed (Fwd/Rev)	Fwd: 0–3.7 mph (0–6 km/h) Rev: 0–3.7 mph (0–6 km/h)	Fwd: 0-3.0 mph (0–4.8 km/h Rev: 0-3.0 mph (0–4.8 km/h)
1,990 lbs (902 kg)	Weight	1,567 lbs (711 kg)	1,722 lbs (781 kg)
kg)	Tip Capacity	1,030 lbs (467 kg)	1,048 lbs (146 kg)
kg)	Rated Operating Capacity (50% of Tip Capacity)*	515 lbs. (234 kg)	524 lbs. (238 kg)
eries CH 740	Engine	Kohler® Command Series CH23	Kubota D722
3,600 rpm	Manufacturer's Gross HP Rating at RPM*	23 HP (17.2 kW) @ 3,600 rpm	20 HP (14.9 kW) @ 3,600 rpm
ācc)	Displacement	41 cu. in. (674cc)	43.88 cu. in. (719 cc)
	Fuel Type	Gas	Diesel
	Air Filter	Two-stage, heavy-duty, remote	
	Cooling System	Air Cooled	Liquid Cooled
	Fuel Tank	11.2 gallon (42.4 liter)	4 gallon (15 liter)
liters)	Oil Capacity	2 quarts (1.9 liter)	3.4 quarts (3.2 liter)
	Loader Arms	Radial	
	Hydraulic Pressure	3,250 PSI	
ach pump); gpm	Hydraulic Flow	10.8 gpm high-flow hydraulic circuit, 4 gpm low-flow hydraulic circuit	
	Reservoir Capacity	17 gallons (64 liter)	14.8 gallons (56 liter)

96.6" x 5.9" (245 cm x 15 cm) 96.6" x 9.5" (245 cm x 24 cm) 96.6" x 5.9" (245 cm x 15 cm) 96.6" x 9.5" (245 cm x 24 cm)

3.5 PSI

\* Per ISO 14397-1 \*\* Per SAE 1995



### WHEN WE SAY COUNT ON IT, WE MEAN IT

Every product that carries the Toro brand is backed by over 100 years of history, innovation and timeless dependability. We never stop investing in research and development to give our customers the latest features. That's why Toro is one of the best-known, most trusted brands in the business. We also stand behind our products with a nationwide network of knowledgeable dealers for parts and service support. Real People. Real Support.

## THERE IS NO SUBSTITUTE FOR TORO GENUINE PARTS

With Toro, quality and service don't end when you take delivery of your equipment. Genuine Toro parts are designed specifically for your machine to ensure it performs as intended. For peace of mind, insist on Toro genuine parts.

You Tube

facebook.com/toro.company

twitter.com/TheToroCompany





youtube.com/toro







#### toro.com / toro.ca

490-0538 ©2020 The Toro Company, Bloomington, MN 55420 All rights reserved. Printed in the USA.

Products depicted in this literature are for demonstration purposes only. Actual products offered for sale may vary in use, design, required attachments and safety features. We reserve the right to improve our products and make changes in specifications, design an d standard equipment without notice and without incurring obligation. See your dealer for details on all our warranties.

